Bond Market Insight

Government bond auction results: Partial refinancing of debt repayments



WEDNESDAY, 16 APRIL, 2014

The MoF successfully sold only the 3-month bond offering yesterday, which was reopened after last week's successful issuance, while the 9-month local currency and 3-month USD-denominated bonds received no bids.

The 77-day maturity bond, which received a single bid for UAH600.0m (par value) at the same 9.95% interest rates as last week's successful bid, was accepted fully and provided the state budget with UAH587.66m of proceeds. The other two bonds received no bids and their offerings were cancelled.

Table 1. Details of last government bond auction

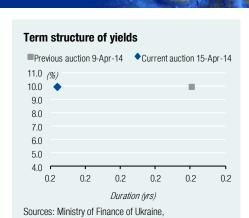
ISIN	Coupon rate (%)	•	Maturity	Qty of bonds sold	Price (UAH)		Volume ² (UAHm)	YTM ³ (%)	Out- standing (m)
UA400018031	9 0.00		2-Jul-14	600,000	979.44	587.66	600.00	9.95	1,000.00
Total				600,000		587.66	600.00		1,000.00

Note: Note: [1] payment frequency abbreviations: Q - quarterly, SA - semi-annually; [2] proceeds and volumes for the USD-denominated bonds are calculated based on the previous day last price of USD/UAH exchange rate 1; [3] yields on coupon-bearing bonds are effective yields to maturity. Sources: Ministry of Finance of Ukraine, Bloomberg, Investment Capital Ukraine LLC.

Similar to last week, the MoF refinanced the majority of the debt interest repayments scheduled for the week, of which 80% of the UAH728.42m in scheduled interest repayments was refinanced with yesterday's proceeds.

Although the MoF's objective is to hold successful primary auctions and zerocoupon bond offerings to attract market demand, the low interest rate at a high volume in a single bid indicates that this demand was supported by domestic QE, particularly since the current money market interest rate is at least 2x higher.

RESEARCH INSIGHT



Auction results

Investment Capital Ukraine LLC.

Auction	Last 15-Apr-14		Change
Breakdown by	yields (%)		
3-month	9.95	9.95	0bp
6-month			
9-month			
1-year			
2-year			
3-year			
5-year			
Breakdown by	/ proceeds (UAHm)	
3-month	587.66	391 04	50 28%

Breakdown by proceeds (UAHM)							
3-month	587.66	391.04	50.28%				
6-month							
9-month							
1-year							
2-year							
3-year							
5-year							
Total	587.66	391.04	50.28%				

Effective yield and duration at the auction						
Yield-to-maturity (%)	10.21	10.34	-13bp			
Duration (years)	0.21	0.23	-7.14%			

Local currency gover	rnment bonds	outstand	ing (eop)
Volume ¹ (UAHbn)	97.83	97.23	0.62%
WA life ² (years)	3.74	3.78	-1.01%

Notes: yields on coupon bearing bonds are effective yields to maturity; [1] only bonds that were placed via the auctions; [2] WA life – weighted average life or years to maturity. Sources: Ministry of Finance of Ukraine, Investment Capital Ukraine LLC.

Research team

Alexander Valchyshen Taras Kotovych

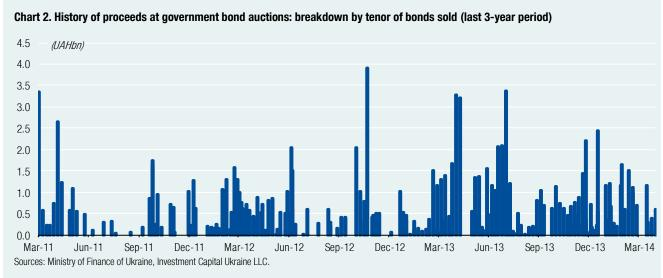
Kiev, +38 (044) 2200120 extn.242

http://www.icu.ua Bloomberg: ICUA <GO>



Appendix: Auctions history and schedule for 2014





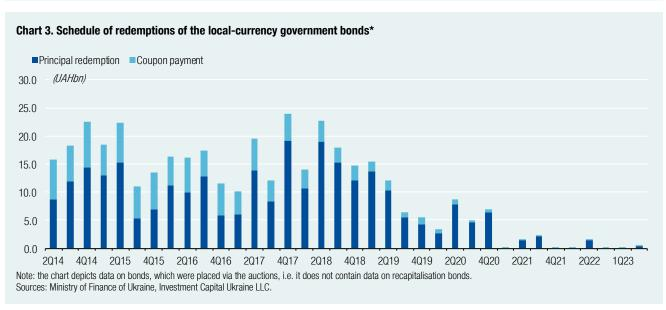




Table 2. Schedule of government bond auctions in 2014

Action dates, tenors of bonds to be offered and volume (in hryvnia) of government's refinancing needs for the next 7-day period as of auction date

Month	Auction details	1st Tuesday	2nd Tuesday	3rd Tuesday	4th Tuesday	5th Tuesday
January	Auction date	7-Jan-14	14-Jan-14	21-Jan-14	28-Jan-14	
	Short-term bonds	N/A	N/A	N/A	N/A	
	Medium-term bonds	N/A	N/A	N/A	N/A	
	Next 7 days refinancing needs	0.00	0.00	0.00	0.00	
February	Auction date	4-Feb-14	11-Feb-14	18-Feb-14	25-Feb-14	
	Short-term bonds	N/A	N/A	N/A	N/A	
	Medium-term bonds	N/A	N/A	N/A	N/A	
	Next 7 days refinancing needs	0.00	0.00	0.00	0.00	
March	Auction date	4-Mar-14	11-Mar-14	18-Mar-14	25-Mar-14	
	Short-term bonds	N/A	N/A	N/A	N/A	
	Medium-term bonds	N/A	N/A	N/A	N/A	
	Next 7 days refinancing needs	0.00	0.00	0.00	0.00	
April	Auction date	1-Apr-14	8-Apr-14	15-Apr-14	22-Apr-14	29-Apr-14
	Short-term bonds	N/A	N/A	N/A	N/A	N/A
	Medium-term bonds	N/A	N/A	N/A	N/A	N/A
	Next 7 days refinancing needs	0.00	0.00	728,425,745.00	1,966,663,554.75	2,167,230,639.00
May	Auction date	6-May-14	13-May-14	20-May-14	27-May-14	
	Short-term bonds	N/A	N/A	N/A	N/A	
	Medium-term bonds	N/A	N/A	N/A	N/A	
	Next 7 days refinancing needs	431,925,914.75	1,632,546,298.50	3,495,882,683.42	765,783,972.05	
June	Auction date	3-Jun-14	10-Jun-14	17-Jun-14	24-Jun-14	
	Short-term bonds	N/A	N/A	N/A	N/A	
	Medium-term bonds	N/A	N/A	N/A	N/A	
	Next 7 days refinancing needs	491,044,658.00	2,002,930,073.75	900,337,647.00	1,157,616,980.63	
July	Auction date	1-Jul-14	8-Jul-14	15-Jul-14	22-Jul-14	29-Jul-14
	Short-term bonds	N/A	N/A	N/A	N/A	N/A
	Medium-term bonds	N/A	N/A	N/A	N/A	N/A
	Next 7 days refinancing needs	1,438,486,890.00	1,140,176,402.25	522,909,846.63	4,025,130,000.50	1,969,244,801.25
August	Auction date	5-Aug-14	12-Aug-14	19-Aug-14	26-Aug-14	
	Short-term bonds	N/A	N/A	N/A	N/A	
	Medium-term bonds	N/A	N/A	N/A	N/A	
	Next 7 days refinancing needs	415,038,696.25	543,177,519.38	1,735,896,773.50	1,117,027,869.79	
September	Auction date	2-Sep-14	9-Sep-14	16-Sep-14	23-Sep-14	30-Sep-14
	Short-term bonds	N/A	N/A	N/A	N/A	
	Medium-term bonds	N/A	N/A	N/A	N/A	
	Next 7 days refinancing needs	219,550,000.00	2,173,189,214.50	788,331,040.38	2,119,867,039.00	760,580,000.00
October	Auction date	7-0ct-14	14-0ct-14	21-0ct-14	28-0ct-14	
	Short-term bonds	N/A	N/A	N/A	N/A	N/A
	Medium-term bonds	N/A	N/A	N/A	N/A	N/A
	Next 7 days refinancing needs	2,164,558,150.00	753,425,745.00	782,562,414.75	1,859,347,972.00	
November	Auction date	4-Nov-14	11-Nov-14	18-Nov-14	25-Nov-14	
	Short-term bonds	N/A	N/A	N/A	N/A	
	Medium-term bonds	N/A	N/A	N/A	N/A	
	Next 7 days refinancing needs	1,632,025,914.75	2,152,816,298.50	2,212,390,331.02	1,955,783,972.05	
December	Auction date	2-Dec-14	9-Dec-14	16-Dec-14	23-Dec-14	30-Dec-14
	Short-term bonds	N/A	N/A	N/A	N/A	N/A
	Medium-term bonds	N/A	N/A	N/A	N/A	N/A
	Next 7 days refinancing needs	743,713,658.00	3,004,245,460.00	2,498,607,647.00	1,626,433,480.63	438,486,890.00

Notes: 1) highlighted data in the rows of "Next 7 days refinancing needs" indicates critical volume of refinancing needs (i.e. above UAH0.5bn) for the government in the next 7-day period; 2) the volume of refinancing needs include principal redemptions and coupon payments.

Sources: Ministry of Finance of Ukraine, Investment Capital Ukraine LLC.



Disclosures

ANALYST CERTIFICATION

This research publication has been prepared by the analyst(s), whose name(s) appear on the front page of this publication. The analyst(s) hereby certifies that the views expressed within this publication accurately reflect her/his own views about the subject financial instruments or issuers and no part of her/his compensation was, is, or will be directly or indirectly related to the inclusion of specific recommendations or views within this research publication.



Office 44, 11th floor, LEONARDO Business Centre 19-21 Bogdan Khmelnytsky Street Kiev, 01030 Ukraine Phone/Fax +38 044 2200120

CHAIRMAN OF THE BOARD OF DIRECTORS

Valeria Gontareva

valeria.gontareva@icu.ua

CORPORATE FINANCE TEL. +38 044 2200120

Makar Paseniuk, Managing Director

makar.paseniuk@icu.ua volodymyr.demchyshyn@icu.ua Ruslan Kilmukhametov, Vice-president

ruslan.kilmukhametov@icu.ua

FIXED-INCOME SALES AND TRADING TEL. +38 044 2201621

Konstantin Stetsenko, Managing Director

konstantin.stetsenko@icu.ua

Sergiy Byelyayev, Fixed-Income Trading Vitaliy Sivach, Fixed-Income Trading

Volodymyr Demchyshyn, Director

vitaliy.sivach@icu.ua sergiy.byelyayev@icu.ua

EQUITY SALES AND TRADING TEL. +38 044 2201621

Vlad Sinani, Director, Equities Julia Pecheritsa, International Equity Sales

vlad.sinani@icu.ua julia.pecheritsa@icu.ua

RESEARCH DEPARTMENT TEL. +38 044 2200120

Alexander Valchyshen,

Alexander Martynenko

Taras Kotovych, Fixed-income analyst

taras.kotovych@icu.ua

Head of Research alexander.valchyshen@icu.ua Senior equity analyst (Metals & Mining)

alexander.martynenko@icu.ua

Lee Daniels, Rolfe Haas

Editors

Investment Capital Ukraine LLC is regulated by Securities and Stock Market State Commission of Ukraine (licence numbers: dealer activity AE 263019, broker activity AE 263018, underwriting activity AE 263020 dated 11 April 2013).

DISCLAIMER

This research publication has been prepared by Investment Capital Ukraine LLC solely for information purposes for its clients. It does not constitute an investment advice or an offer or solicitation for the purchase of sale of any financial instrument. While reasonable care has been taken to ensure that the information contained herein is not untrue or misleading at the time of publication, Investment Capital Ukraine makes no representation that it is accurate or complete. The information contained herein is subject to change without notice. Copyright and database rights protection exists in this report and it may not be reproduced, distributed or published by any person for any purpose without the prior express consent of Investment Capital Ukraine LLC. All rights are reserved. Any investments referred to herein may involve significant risk, are not necessarily available in all jurisdictions, may be illiquid and may not be suitable for all investors. The value of, or income from, any investments referred to herein may fluctuate and/or be affected by changes in exchange rates. Past performance is not indicative of future results. Investors should make their own investigations and investment decisions without relying on this report. Only investors with sufficient knowledge and experience in financial matters to evaluate the merits and risks should consider an investment in any issuer or market discussed herein and other persons should not take any action on the basis of this report.

Additional information is available upon request.