Bond Market Insight

Government bond auction results: Failed to attract bids



FRIDAY, 7 FEBRUARY, 2014

Yesterday's unscheduled auction of two local currency bonds failed to provide proceeds. Neither the 2.5-month or 5-year bonds received any bids.

On Wednesday, banks' correspondent accounts with the NBU fell UAH3.07bn to the lowest level of this year to UAH20.79bn. The MoF repaid UAH3.24bn in local currency in debt principal and interest repayments. While the NBU had in its portfolio bonds which were redeemed on Wednesday, the liquidity outflow was about UAH4.0bn, part of which was compensated by the MoF.

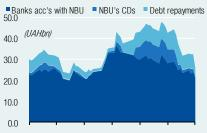
The significant outflow of liquidity was reflected in the secondary bond market as yields increased and money market fund rates rose. The MoF attracted no demand despite the availability of support from domestic QE.

Unscheduled primary auctions could indicate significant problems with the budget's performance, and the MoF is currently able to meet budget expenditures despite the failed auctions. Ahead of next week's scheduled quarterly tax payments, we could see another attempt to attracting financing at the auction.

RESEARCH INSIGHT

Historical breakdown of local financial market liquidity (UAHbn)

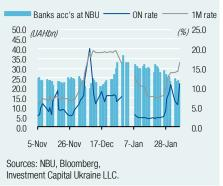
Last 3-month period



20-Nov 3-Dec 16-Dec 29-Dec 11-Jan 24-Jan 6-Feb Sources: MoF, NBU, Investment Capital Ukraine LLC.

Banks' acc' with the NBU and KyivPrime rates.

Last 3-month period



UAH state debt payback (UAHbn) Until the end of 2014



Feb Mar Apr May Jun Jul Aug Sep Oct Nov Dec

Sources: MoF, Investment Capital Ukraine LLC.

Research team

Alexander Valchyshen Taras Kotovych Kiev, +38 (044) 2200120 extn.242

http://www.icu.ua

Bloomberg: ICUA <GO>

READ THE DISCLOSURES SECTION FIRST FOR IMPORTANT DISCLOSURES AND ANALYST CERTIFICATION.

Appendix: Auctions history and schedule for 2013

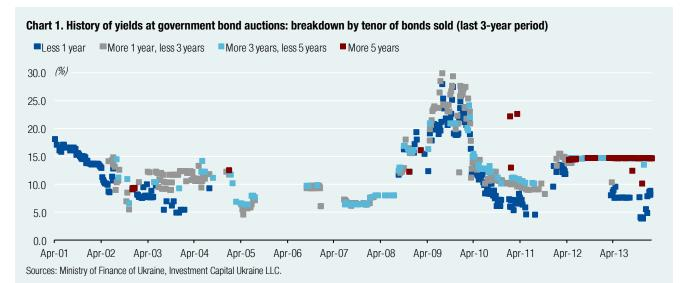




Chart 2. History of proceeds at government bond auctions: breakdown by tenor of bonds sold (last 3-year period)

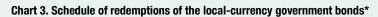






Table 1. Schedule of government bond auctions in 2013

Action dates, tenors of bonds to be offered and volume (in hryvnia) of government's refinancing needs for the next 7-day period as of auction date

Month	Auction details	1st Tuesday	2nd Tuesday	3rd Tuesday	4th Tuesday	5th Tuesday
January	Auction date	7-Jan-14	14-Jan-14	21-Jan-14	28-Jan-14	
	Short-term bonds	N/A	N/A	N/A	N/A	
	Medium-term bonds	N/A	N/A	N/A	N/A	
	Next 7 days refinancing needs	0.00	0.00	0.00	0.00	
February	Auction date	4-Feb-14	11-Feb-14	18-Feb-14	25-Feb-14	
	Short-term bonds	N/A	N/A	N/A	N/A	
	Medium-term bonds	N/A	N/A	N/A	N/A	
	Next 7 days refinancing needs	3,234,097,641.56	2,809,612,027.84	1,622,748,940.50	1,041,339,612.57	
March	Auction date	4-Mar-14	11-Mar-14	18-Mar-14	25-Mar-14	
	Short-term bonds	N/A	N/A	N/A	N/A	
	Medium-term bonds	N/A	N/A	N/A	N/A	
	Next 7 days refinancing needs	98,800,000.00	2,234,289,808.25	1,145,311,166.42	2,075,660,081.00	
April	Auction date	1-Apr-14	8-Apr-14	15-Apr-14	22-Apr-14	29-Apr-14
	Short-term bonds	N/A	N/A	N/A	N/A	N/A
	Medium-term bonds	N/A	N/A	N/A	N/A	N/A
	Next 7 days refinancing needs	350,580,000.00	664,558,150.00	728,425,745.00	1,830,457,256.29	2,129,727,929.70
May	Auction date	6-May-14	13-May-14	20-May-14	27-May-14	
	Short-term bonds	N/A	N/A	N/A	N/A	
	Medium-term bonds	N/A	N/A	N/A	N/A	
	Next 7 days refinancing needs	396,239,112.20	1,632,546,298.50	2,899,461,253.21	700,283,831.17	
June	Auction date	3-Jun-14	10-Jun-14	17-Jun-14	24-Jun-14	
	Short-term bonds	N/A	N/A	N/A	N/A	
	Medium-term bonds	N/A	N/A	N/A	N/A	
	Next 7 days refinancing needs	464,657,007.73	1,975,936,148.75	876,568,407.45	372,553,069.41	
July	Auction date	1-Jul-14	8-Jul-14	15-Jul-14	22-Jul-14	29-Jul-14
	Short-term bonds	N/A	N/A	N/A	N/A	N/A
	Medium-term bonds	N/A	N/A	N/A	N/A	N/A
	Next 7 days refinancing needs	438,486,890.00	1,120,820,014.76	507,001,118.52	3,094,225,085.00	1,847,230,899.38
August	Auction date	5-Aug-14	12-Aug-14	19-Aug-14	26-Aug-14	
	Short-term bonds	N/A	N/A	N/A	N/A	
	Medium-term bonds	N/A	N/A	N/A	N/A	
	Next 7 days refinancing needs	296,357,044.56	486,185,757.84	1,600,641,548.50	1,024,743,953.82	
September	Auction date	2-Sep-14	9-Sep-14	16-Sep-14	23-Sep-14	30-Sep-14
	Short-term bonds	N/A	N/A	N/A	N/A	
	Medium-term bonds	N/A	N/A	N/A	N/A	
	Next 7 days refinancing needs	98,800,000.00	1,694,572,308.25	648,311,166.42	2,078,691,331.00	350,580,000.00
October	Auction date	7-0ct-14	14-0ct-14	21-0ct-14	28-0ct-14	
	Short-term bonds	N/A	N/A	N/A	N/A	N/A
	Medium-term bonds	N/A	N/A	N/A	N/A	N/A
	Next 7 days refinancing needs	2,164,558,150.00	753,425,745.00	737,706,116.29	1,553,428,034.43	
November	Auction date	4-Nov-14	11-Nov-14	18-Nov-14	25-Nov-14	
	Short-term bonds	N/A	N/A	N/A	N/A	
	Medium-term bonds	N/A	N/A	N/A	N/A	
	Next 7 days refinancing needs	1,596,339,112.20	2,152,816,298.50	1,788,303,708.63	1,585,783,831.17	
December	Auction date	2-Dec-14	9-Dec-14	16-Dec-14	23-Dec-14	30-Dec-14
	Short-term bonds	N/A	N/A	N/A	N/A	N/A
	Medium-term bonds	N/A	N/A	N/A	N/A	N/A
	Next 7 days refinancing needs	717,326,007.73	2,292,126,535.00	2,474,838,407.45	1,251,278,994.41	438,486,890.00

Notes: 1) highlighted data in the rows of "Next 7 days refinancing needs" indicates critical volume of refinancing needs (i.e. above UAH0.5bn) for the government in the next 7-day period; 2) the volume of refinancing needs include principal redemptions and coupon payments.

Sources: Ministry of Finance of Ukraine, Investment Capital Ukraine LLC.

Disclosures

ANALYST CERTIFICATION

This research publication has been prepared by the analyst(s), whose name(s) appear on the front page of this publication. The analyst(s) hereby certifies that the views expressed within this publication accurately reflect her/his own views about the subject financial instruments or issuers and no part of her/his compensation was, is, or will be directly or indirectly related to the inclusion of specific recommendations or views within this research publication.



Office 44, 11th floor, LEONARDO Business Centre 19-21 Bogdan Khmelnytsky Street Kiev, 01030 Ukraine Phone/Fax +38 044 2200120

CHAIRMAN OF THE BOARD OF DIRECTORS

Valeria Gontareva valeria.gontareva@icu.ua

CORPORATE FINANCE TEL. +38 044 2200120

Makar Paseniuk, Managing Director makar.paseniuk@icu.ua	Volodymyr Demchyshyn, Director volodymyr.demchyshyn@icu.ua	Ruslan Kilmukhametov, Vice-president ruslan.kilmukhametov@icu.ua						
FIXED-INCOME SALES AND TRADING TEL. +38 044 2201621								
Konstantin Stetsenko, Managing Director konstantin.stetsenko@icu.ua	Sergiy Byelyayev, Fixed-Income Trading sergiy.byelyayev@icu.ua	Vitaliy Sivach, Fixed-Income Trading vitaliy.sivach@icu.ua						
EQUITY SALES AND TRADING TEL. +38 044 2201621								
Vlad Sinani, Director, Equities vlad.sinani@icu.ua	Julia Pecheritsa, International Equity Sales julia.pecheritsa@icu.ua							
RESEARCH DEPARTMENT TEL. +38 044 2200120								
Alexander Valchyshen, Head of Research alexander.valchyshen@icu.ua Lee Daniels, Rolfe Haas Editors	Alexander Martynenko Senior equity analyst (Metals & Mining) alexander.martynenko@icu.ua	Taras Kotovych , Fixed-income analyst taras.kotovych@icu.ua						

Investment Capital Ukraine LLC is regulated by Securities and Stock Market State Commission of Ukraine (licence numbers: dealer activity AE 263019, broker activity AE 263018, underwriting activity AE 263020 dated 11 April 2013).

DISCLAIMER

This research publication has been prepared by Investment Capital Ukraine LLC solely for information purposes for its clients. It does not constitute an investment advice or an offer or solicitation for the purchase of sale of any financial instrument. While reasonable care has been taken to ensure that the information contained herein is not untrue or misleading at the time of publication, Investment Capital Ukraine makes no representation that it is accurate or complete. The information contained herein is subject to change without notice. Copyright and database rights protection exists in this report and it may not be reproduced, distributed or published by any person for any purpose without the prior express consent of Investment Capital Ukraine LLC. All rights are reserved. Any investments referred to herein may involve significant risk, are not necessarily available in all jurisdictions, may be illiquid and may not be suitable for all investors. The value of, or income from, any investments referred to herein may fluctuate and/or be affected by changes in exchange rates. Past performance is not indicative of future results. Investors should make their own investigations and investment decisions without relying on this report. Only investors with sufficient knowledge and experience in financial matters to evaluate the merits and risks should consider an investment in any issuer or market discussed herein and other persons should not take any action on the basis of this report.

Additional information is available upon request.