Government bonds, FX market, and macro

Vitaliy Vavryshchuk Alexander Martynenko Taras Kotovych

Weekly Insight

Bond market reacts to NBU key rate cut

Key messages of the today's comments

Ukrainian bond market

Bond market reacts to NBU key rate cut

At the primary auction, the MoF lowered interest rates for UAH bonds by 20–30bp following NBU's surprise cut in key rates a week before. YTMs in the secondary market also declined.

Eurobond rally intensifies after IMF communication

Ukrainian Eurobonds received support last week as the IMF board completed the third review of the EFF program.

Foreign exchange market

Hryvnia weakens on larger market imbalances

The FX market saw a return to a hard currency deficit last week, and this resulted in a weaker hryvnia and a substantial increase in NBU interventions.

MONDAY, 25 MARCH 2024

Banks' reserves market (22 March 2024)

	Last	Weekly chg (%)	YoY chg (%)
NBU rate (%) ¹	14.50	+0bp	-1,050bp
ON rate (%)	14.50	+0bp	-850bp
Reserves (UAHm) ²	232,266	+38.6	+12.0
CDs (UAHm) ³	535,319	-8.1	+57.5

Notes: [1] NBU's key policy rate; [2] stock of banks' reserves held at NBU; [3] stock of NBU's certificates of deposit.

Source: NBU, Bloomberg, ICU.

Breakdown of govt bond holders (UAHm) (22 March 2024)

•	Last	Weekly chg (%)	YoY chg (%)
NBU	682,490	+0.0	-2.1
Banks	675,508	+0.8	+26.3
Residents	150,092	+1.3	+35.5
Individuals	55,326	-5.0	+60.0
Foreigners	40,356	+3.5	-26.1
Total	1,605,534	+0.4	+11.9

Source: NBU, ICU,

FX market indicators (22 March 2024)

			<u> </u>	
	Last	Weekly chg (%)	YoY chg (%)	
USD/UAH	39.0676	+0.6	+5.8	
EUR/USD	1.0808	-0.7	-0.4	
DXY	104.430	+1.0	+2.0	

Source: Bloomberg, ICU.

Market gov't bond quotes (25 March 2024)

(25 Walti 2024)			
Maturity	Bid (%)	Ask(%)	
6 months	17.00	15.00	
12 months	17.50	16.50	
2 years	19.00	17.50	
3 years	19.75	18.50	
12 months (\$)	5.00	4.50	
2 years (\$)	N/A	N/A	

Source: ICU.



Ukrainian bond market

Bond market reacts to NBU key rate cut

At the primary auction, the MoF lowered interest rates for UAH bonds by 20–30bp following NBU's surprise cut in key rates a week before. YTMs in the secondary market also declined.

The MoF borrowed UAH16.3bn (US\$419m) last week, including UAH10.5bn (US\$269m) in local currency. Demand for UAH bonds doubled compared with the week before, accompanied by a decline in interest rates in most bids. Expectations of a decline in bond rates were high last week after the NBU cut its key rate and the rate on ON CDs by 50bp to 14.5% and the rate on three-month CDs by 150bp to 17.5%. Demand significantly exceeded the cap for 12-month and two-year securities, so the MoF only accepted bids with the lowest rates and decreased cut-off and weighted-average rates by 30bp and 25bp, respectively. The rates for three-year notes were down by 20bp. Investors also purchased USD-denominated bills without changes in interest rates. See details in the auction review.

In the secondary bond market, YTMs of UAH bonds slid in line with the primary market. At the same time, investors mostly focused on reinvesting funds from last week's redemption of USD-denominated bonds. Total secondary-bond-market turnover rose by 3.7% to UAH8.8bn (US\$225m) with FX-denominated bonds share increasing to 54%. Trading in USD-denominated bills was significantly up last Thursday and Friday. The most traded were USD-denominated bills due next April, 42% of all trades in FX-denominated instruments.

Due to debt redemption, individuals' portfolios declined last week by 4.6%.

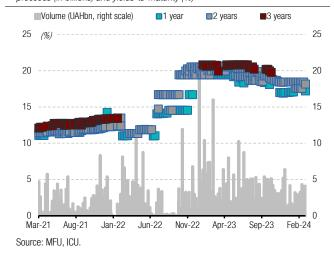
ICU view: The primary bond market almost immediately reacted to the NBU's decision to cut its key policy rate, but a decline in bond yields was less substantial. However, a significant cut in the rate for three-month CDs implies there is more room for a decline in bonds yields, including at the auction tomorrow. Last week, the MoF rejected nearly half of demand, which may increase competition at tomorrow's primary auction.

At the same time, in the secondary market, investors actively reinvested funds from last week's redemption of USD-denominated bonds. They received proceeds last Thursday and could not participate in the primary auction.

Taras Kotovych, Kyiv, (044) 377-7040 ext.724

Chart 1. Local-currency bonds

Three-year history of domestic government bond placements at primary market: proceeds (in billions) and yields-to-maturity (%)



YTMs of domestic government bonds as calculated by NBU versus placements via primary market auctions

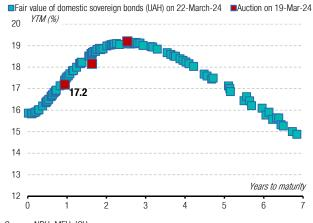
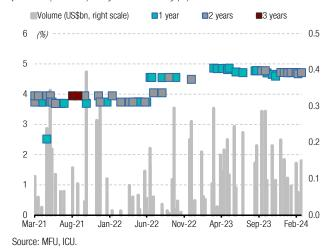
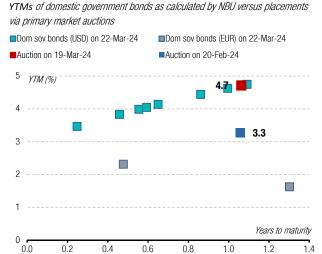




Chart 2. FX-denominated bonds

Three-year history of domestic government bond placements at primary market: proceeds (in billions) and yields-to-maturity (%)





Eurobond rally intensifies after IMF communication

Ukrainian Eurobonds received support last week as the IMF board completed the third review of the EFF program.

Source: NBU, MFU, ICU.

Eurobond prices sharply rose last week by an average 10% to 30–38 cents, with the price range widening to 12.2%. The price of VRIs was up by 2% to above 48 cents of the notional value. The EMBI index rose by 1.1%.

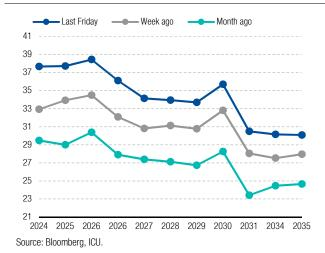
ICU view: Positive news about a EUR4.5bn first tranche from the EU under the Ukraine Facility and a US\$1.5bn loan from Canada supported Ukraine sovereign Eurobonds against the backdrop of favourable global sentiment towards emerging markets. At the end of the week, the rally even intensified as the IMF Executive Board approved the third review of the EFF programme for Ukraine and a US\$880mn tranche disbursement. Last Friday, the IMF published a revised memorandum that states that Ukraine and its advisors are finalizing technical work to design a debt restructuring that can be presented to investors shortly. More optimism was injected due to an improved forecast of the debt-to-GDP trend in the coming years. Investors took forecast updates as a sign that a less tough approach to restructuring may be pursued. Another positive news was the approval of the US budget last week and constructive comments from the Speaker of the House of Representatives. This gives more hope that the Congress will approve an aid package for Ukraine in April.

Taras Kotovych, Kyiv, (044) 377-7040 ext.724



Chart 3. Ukrainian Eurobonds prices

Prices of USD-denominated Eurobonds as of last Friday, two weeks and a month ago



Historical data since February, 2022



Foreign exchange market

Hryvnia weakens on larger market imbalances

The FX market saw a return to a hard currency deficit last week, and this resulted in a weaker hryvnia and a substantial increase in NBU interventions.

In the interbank FX market, demand for foreign currency rose sharply last week while the supply of hard currency from legal entities declined. Bank clients purchased US\$1.1bn of hard currency in four business days (23% more than in the same period of the previous week) and sold US\$0.8bn, or 11% less. The largest imbalance occurred last Tuesday when legal entities purchased US\$342m of hard currency while selling only US\$213m. Banks met this extra demand and then repurchased hard currency back from the NBU last Wednesday when the NBU sold US\$170m from its international reserves. A similar pattern was likely observed last Friday, as the NBU sold about US\$180m in interventions.

At the same time, in retail segment, the FX turnover changed insignificantly, with net hard currency purchases declining by 16% to US\$71m.

NBU interventions rose to US\$681m. The official hryvnia exchange rate weakened by 1.7% to UAH38.8/US\$, and the cash rate in systemically important banks weakened by 0.7% to UAH38.7–39.3/US\$.

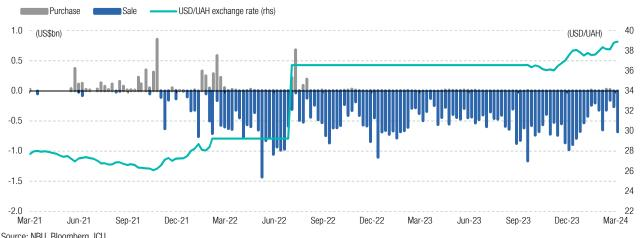
ICU view: Last week, the situation in the interbank FX market changed with the balance turning back into negative territory following three weeks of surplus (when legal entities sold more hard currency than they purchased). The NBU satisfied this excess demand and strengthened the official exchange rate at the end of the week following the hryvnia weakening to UAH39.14/US\$ in previous days. The retail FX market remains calm with the cash exchange rate trend remaining broadly in line with the interbank market.

Taras Kotovych, Kyiv, (044) 377-7040 ext.724



Chart 4. FX market indicators, 3-year history

Ukraine hryvnia UAH exchange rate per US dollar at the interbank market and NBU interventions (weekly data)



Source: NBU, Bloomberg, ICU.



This page is intentionally left blank



11th floor, LEONARDO Business Centre 19-21 Bogdan Khmelnytsky Street Kyiv, 01030 Ukraine Phone/Fax +38 044 3777040

WEB www.icu.ua







RESEARCH

Vitaliy Vavryshchuk

Head of macro research vitaliy.vavryshchuk@icu.ua

Taras Kotovych 💆

Senior financial analyst (Sovereign debt) taras.kotovych@icu.ua

Dmitriy Dyachenko

Financial analyst dmitriy.dyachenko@icu.ua

Alexander Martynenko 🔰

Head of corporate research alexander.martynenko@icu.ua

Mykhaylo Demkiv 💆

Financial analyst (Banks) mykhaylo.demkiv@icu.ua

Investment Capital Ukraine LLC is regulated by Securities and Stock Market State Commission of Ukraine (license numbers: dealer activity AE 263019, broker activity AE 263018, underwriting activity AE 263020 dated 11 April 2013).

DISCLAIMER

This research publication has been prepared by Investment Capital Ukraine LLC solely for information purposes for its clients. It does not constitute an investment advice or an offer or solicitation for the purchase of sale of any financial instrument. While reasonable care has been taken to ensure that the information contained herein is not untrue or misleading at the time of publication, Investment Capital Ukraine makes no representation that it is accurate or complete. The information contained herein is subject to change without notice. Copyright and database

rights protection exists in this report and it may not be reproduced, distributed or published by any person for any purpose without the prior express consent of Investment Capital Ukraine LLC. All rights are reserved. Any investments referred to herein may involve significant risk, are not necessarily available in all jurisdictions, may be illiquid and may not be suitable for all investors. The value of, or income from, any investments referred to herein may fluctuate and/or be affected by changes in exchange rates. Past performance is not indicative of future results. Investors should make their own investigations and investment decisions without relying on this report. Only investors with sufficient knowledge and experience in financial matters to evaluate the merits and risks should consider an investment in any issuer or market discussed herein and other persons should not take any action on the basis of this report.



Additional information is available upon request.