### **Domestic government bonds**

# **Bond Market Insight**

# Sharp reduction in UAH interest rates

#### **Comment on government bond placement**

Yesterday, the Ministry of Finance raised almost UAH23bn (US\$627m), lowering rates on all UAH-denominated instruments.

Table 1. Details of domestic government bonds placed at the auction (UAHbn)

ISIN	Coupon rate (%)	Pay- ment freq <sup>1</sup>	Maturity	Qty of bonds sold	Price (UAH)	Pro- ceeds² (UAHm)	Volume² (UAHm)	YTM <sup>3</sup> (%)	Out- standing (m) <sup>4</sup>
UA4000187207	15.50	SA	2-0ct-24	3,500,000	993.81	3,478.34	3,500.00	18.07	17,030.99
UA4000228910	18.15	SA	23-Jul-25	4,000,000	1,044.39	4,177.57	4,000.00	19.03	4,000.00
UA4000228811	19.19	SA	30-Sep-26	4,715,737	1,014.77	4,785.39	4,715.74	19.96	14,715.74
Total UAH				12,215,737		12,441.30	12,215.74		35,746.73
UA4000228928	0.00	@Mty	24-0ct-24	300,000	954.43	10,490.80	10,991.64	4.77	10,991.64
Total USD				300,000		10,490.80	10,991.64		10,991.64

Note: [1] payment frequency abbreviations: M - monthly, Qtly - quarterly, SA - semi-annually, @Mty - at maturity date; [2] proceeds and volumes for the USD-denominated bonds are calculated based on the previous day's exchange rate 36.64/USD, 39.37/EUR; [3] yields on coupon-bearing bonds are effective yields to maturity. Sources: Ministry of Finance of Ukraine, Bloomberg, ICU.

Demand for 12-month bills increased almost fourfold, to UAH3.9bn (US\$109m), exceeding the cap, but it was mainly in non-competitive bids. Interest rates in competitive bids were mostly lower than last week, although the maximum was the same—17.53%. Using the cap, the Ministry of Finance satisfied 9 out of 12 bids, setting the cut-off rate at 17.3% and the weighted average rate at 17.27%, 23bp and 26bp lower than last week. Almost all accepted demand was in non-competitive bids, and only UAH124m (US\$3m) was competitive.

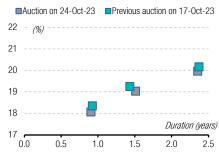
The greatest demand was for new military paper maturing in July 2025. It attracted more than UAH8.8bn (US\$242m) in 31 bids, including a third in non-competitive bids. Therefore, within the cap, the Ministry of Finance accepted only part of the competitive bids and non-competitive demand amounted to UAH2.9bn (US\$79m), setting the cutoff and weighted average rates at 18.15%, 20bp lower than last week.

Interest rates for "reserve" notes also decreased yesterday, the cut-off rate by 19bp and the weighted average by 18bp, to 19%. However, to set new interest rates, the Ministry of Finance sold less than planned, UAH4.7bn (US\$129m), and again, mainly through non-competitive bids which amounted to UAH3.3bn (US\$90m).

Only the cut-off rate for USD-denominated bills remained unchanged. The Ministry of Finance has placed all the planned US\$300m, including US\$62m, under noncompetitive bids, attracting US\$286m to the budget. However, the weighted average

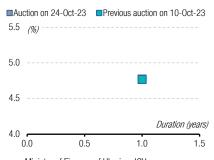
#### **WEDNESDAY, 25 OCTOBER 2023**

#### **UAH-denominated domestic gov't bonds:** yield curve in past two auctions



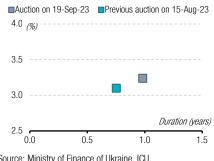
Source: Ministry of Finance of Ukraine, ICU.

#### USD-denominated domestic gov't bonds: yield curve in past two auctions



Source: Ministry of Finance of Ukraine, ICU.

#### EUR-denominated domestic gov't bonds: yield curve in past two auctions



Source: Ministry of Finance of Ukraine, ICU.



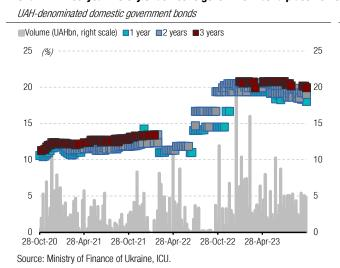
rate increased by 1bp to 4.79% compared with the auction two weeks ago.

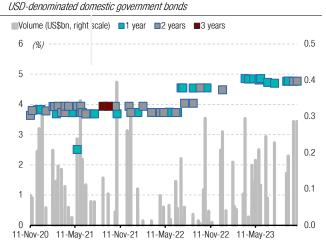
The Ministry of Finance satisfied only 62% of demand for UAH government bonds and was able to sharply decrease interest rates. The high demand may have resulted from expectations of a further decrease in the NBU discount rate this Thursday and interest rates for NBU CDs.



## **Appendix: Yields-to-maturity, repayments**

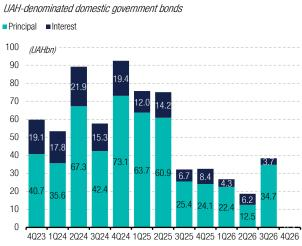
Chart 1. Three-year history of domestic government bond placements at primary market: proceeds (in billions) and yields-to-maturity (%)

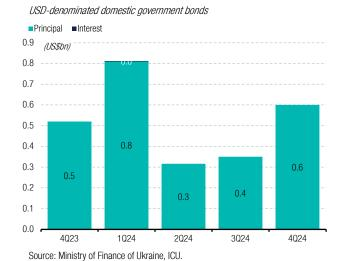




Source: Ministry of Finance of Ukraine, ICU.

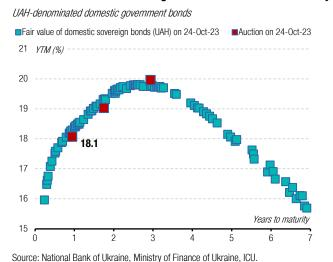
#### Chart 2. Future repayments on domestic government bonds (in billions of currency)

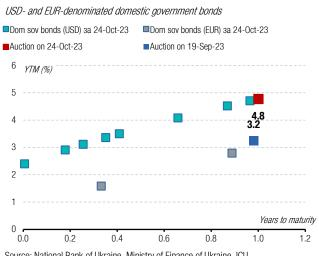




Source: Ministry of Finance of Ukraine, ICU.

#### Chart 3. Fair value of domestic government bonds as calculated by NBU versus placements via primary market auctions





Source: National Bank of Ukraine, Ministry of Finance of Ukraine, ICU.



This page is intentionally left blank.



11th floor, LEONARDO Business Centre 19-21 Bogdan Khmelnytsky Street Kyiv, 01030 Ukraine Phone/Fax +38 044 3777040

WEB www.icu.ua







RESEARCH

Vitaliy Vavryshchuk Head of macro research vitaliy.vavryshchuk@icu.ua

Taras Kotovych 

Senior financial analyst (Sovereign debt) taras.kotovych@icu.ua

Dmitriy Dyachenko Financial analyst dmitriy.dyachenko@icu.ua Alexander Martynenko 
Head of corporate research
alexander.martynenko@icu.ua

Mykhaylo Demkiv 

Financial analyst (Banks)
mykhaylo.demkiv@icu.ua

Investment Capital Ukraine LLC is regulated by Securities and Stock Market State Commission of Ukraine (license numbers: dealer activity AE 263019, broker activity AE 263018, underwriting activity AE 263020 dated 11 April 2013).

### **DISCLAIMER**

This research publication has been prepared by Investment Capital Ukraine LLC solely for information purposes for its clients. It does not constitute an investment advice or an offer or solicitation for the purchase of sale of any financial instrument. While reasonable care has been taken to ensure that the information contained herein is not untrue or misleading at the time of publication, Investment Capital Ukraine makes no representation that it is accurate or complete. The information contained herein is subject to change without notice. Copyright and database rights protection exists in this report and it may not be reproduced, distributed or published by any person for any purpose without the prior express consent of Investment Capital Ukraine LLC. All rights are reserved. Any investments referred to herein may involve significant risk, are not necessarily available in all jurisdictions, may be illiquid and may not be suitable for all investors. The value of, or income from, any

investments referred to herein may fluctuate and/or be affected by changes in exchange rates. Past performance is not indicative of future results. Investors should make their own investigations and investment decisions without relying on this report. Only investors with sufficient knowledge and experience in financial matters to evaluate the merits and risks should consider an investment in any issuer or market discussed herein and other persons should not take any action on the basis of this report.

HCU!

Additional information is available upon request.