

Bond Market Insight

Interest rates mostly unchanged

Comment on government bond placement

October's debut auction provided the state budget with almost UAH2.5bn (US\$93m) of proceeds at mostly constant interest rates.

Yesterday, the Ministry of Finance raised the cut-off and the weighted-average rates for only the five-year note by 16bp, bringing them closer to the overall level of the primary market curve. The rest of the offered securities received the same rates as last week.

Table 1. Details of domestic government bonds placed at the auction (UAHbn)

ISIN	Coupon rate (%)	Pay- ment freq ¹	Maturity	Qty of bonds sold	Price (UAH)	Pro- ceeds ² (UAHm)	Volume ² (UAHm)	YTM ³ (%)	Out- standing (m) ⁴
UA4000221436	0.00	@Mty	27-Apr-22	61,161	948.81	58.03	61.16	9.70	61.16
UA4000219778	11.15	SA	26-Aug-22	728,193	1,009.10	734.82	728.19	11.87	7,079.00
UA4000216774	11.10	SA	23-Nov-22	668,261	1,035.36	691.89	668.26	11.94	14,989.77
UA4000213227	10.95	SA	1-Nov-23	638,323	1,020.26	651.26	638.32	12.82	7,436.66
UA4000219208	12.30	SA	3-Jul-24	18,927	1,025.97	19.42	18.93	12.92	3,453.21
UA4000218531	12.52	SA	13-May-26	297,643	1,039.99	309.54	297.64	13.19	5,304.15
Total UAH				2,412,508		2,464.96	2,412.51		38,323.95

 $Note: \cite{Model} \cite{Mode$ proceeds and volumes for the USD-denominated bonds are calculated based on the previous day's exchange rate 26.58/USD, 32.13/EUR; [3] yields on coupon-bearing bonds are effective yields to maturity. Sources: Ministry of Finance of Ukraine,

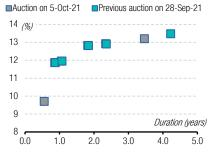
This actually finalized the rate hike that began in September. Compared with August, the cut-off rates mostly increased by 16-35bp, and for the shortest maturities — three and six-months bills — by 108bp and 70bp, respectively, over the last time they were sold, which was in early summer.

Last week, in general, such an increase in rates helped to partially refinance debt redemptions. But today and in the coming weeks, there will be no redemptions, so all borrowings are, in fact, new funding and will improve budget financing.

Bonds with maturities of one to two years were in the greatest demand yesterday, bringing a total of almost UAH2.1bn (US\$79m) to the budget. Investors were least interested in the seven-month and three-year securities. There was no hype over the five-year bonds, although the MoF rejected part of demand due to excessively high rates in the bids.

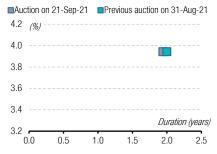
WEDNESDAY, 6 OCTOBER 2021

UAH-denominated domestic gov't bonds: yield curve in past two auctions



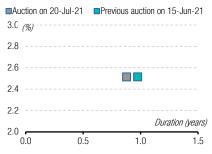
Source: Ministry of Finance of Ukraine, ICU.

USD-denominated domestic gov't bonds: yield curve in past two auctions



Source: Ministry of Finance of Ukraine, ICU.

EUR-denominated domestic gov't bonds: yield curve in past two auctions

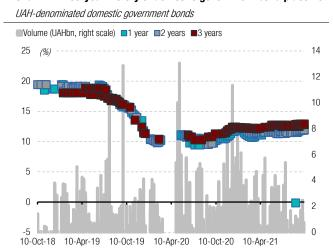


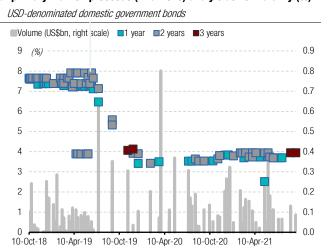
Source: Ministry of Finance of Ukraine. ICU.



Appendix: Yields-to-maturity, repayments

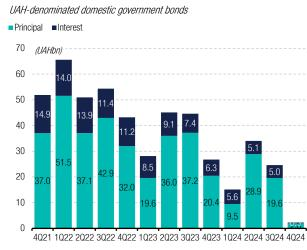
Chart 1. Three-year history of domestic government bond placements at primary market: proceeds (in billions) and yields-to-maturity (%)

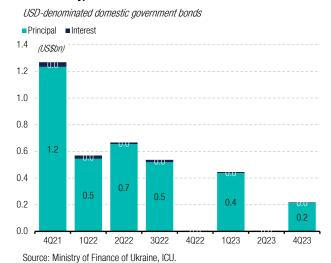




Source: Ministry of Finance of Ukraine. ICU.

Chart 2. Future repayments on domestic government bonds (in billions of currency)

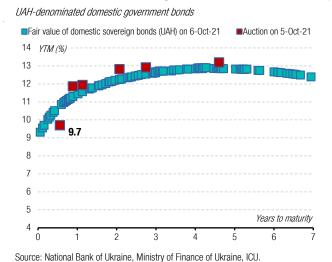




Source: Ministry of Finance of Ukraine, ICU.

Source: Ministry of Finance of Ukraine, ICU.

Chart 3. Fair value of domestic government bonds as calculated by NBU versus placements via primary market auctions



Source: National Bank of Ukraine, Ministry of Finance of Ukraine, ICU.

USD- and EUR-denominated domestic government bonds



This page is intentionally left blank.



11th floor, LEONARDO Business Centre 19-21 Bogdan Khmelnytsky Street Kyiv, 01030 Ukraine

Phone/Fax +38 044 3777040

WEB www.icu.ua





RESEARCH

Alexander Martynenko
Head of corporate research alexander.martynenko@icu.ua

Mykhaylo Demkiv

Financial analyst (Banks)
mykhaylo.demkiv@icu.ua

Taras Kotovych

Senior financial analyst (Sovereign debt) taras.kotovych@icu.ua

Dmitriy Dyachenko, CFA Financial analyst dmitriy.dyachenko@icu.ua

Investment Capital Ukraine LLC is regulated by Securities and Stock Market State Commission of Ukraine (license numbers: dealer activity AE 263019, broker activity AE 263018, underwriting activity AE 263020 dated 11 April 2013).

DISCLAIMER

This research publication has been prepared by Investment Capital Ukraine LLC solely for information purposes for its clients. It does not constitute an investment advice or an offer or solicitation for the purchase of sale of any financial instrument. While reasonable care has been taken to ensure that the information contained herein is not untrue or misleading at the time of publication, Investment Capital Ukraine makes no representation that it is accurate or complete. The information contained herein is subject to change without notice. Copyright and database rights protection exists in this report and it may not be reproduced, distributed or published by any person for any purpose without the prior express consent of Investment Capital Ukraine LLC. All rights are reserved. Any investments referred to herein may involve significant risk, are not necessarily available in all jurisdictions, may be illiquid and may not be suitable for all investors. The value of, or income from, any

investments referred to herein may fluctuate and/or be affected by changes in exchange rates. Past performance is not indicative of future results. Investors should make their own investigations and investment decisions without relying on this report. Only investors with sufficient knowledge and experience in financial matters to evaluate the merits and risks should consider an investment in any issuer or market discussed herein and other persons should not take any action on the basis of this report.

Additional information is available upon request.

