Ukraine

Money & bond markets, FX market, macroeconomics

Daily Insight

Primary auction today

Key messages of the today's comments

Domestic liquidity......2

Primary auction today

Today, the MoF will offer only two zero-coupon local currency bonds with 6month and 10-month maturities. According to the schedule, the next auction will be held on 16 May, and a mid-term bond auction scheduled for 23 May and later in June. This could stimulate additional demand prior to the three week break.

Liquidity steady

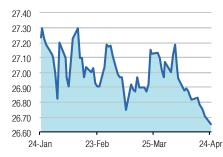
Last Friday, the impact of autonomous non-monetary operations was insufficient and mostly compensated by NBU operations. Outflows via nonmonetary operations was UAH544m while the NBU injected UAH535m, causing liquidity to decline as it started this week at UAH106.87bn.

Foreign exchange markets3

Appendix #1: Domestic liquidity.....4

TUESDAY, 25 APRIL 2017

Ukraine's hryvnia exchange rate per US dollar (three months through 24 April 2017)



Source: Bloomberg.

2

Selected indicators of the financial markets (three months through 24 April 2017)

	Last	Daily chg (%)	YTD chg (%)
DOMESTIC LIQUIDITY			
NBU key policy rate (%)	14.00	+0bp	+0bp
Overnight rate (interbank)	12.10	-30bp	+150bp
Banks reserves (UAHm)	49,495	-1.51	-1.98
Deposit certificates* (UAHm)	66,623	-10.95	-4.68
FOREIGN EXCHANGE MARK	ŒT		
UAH per US dollar	26.6550	-0.19	-1.64
Total trade volume (US\$m)	170.71	+9.39	+0.65
HALL:	101.418	-0.80	-2.34
UAH index PCI-based	101.710	0.00	2.01

CDS 5vr

GLOBAL FINANCIAL MARKET INDICATORS					
S&P 500	2,374.15	+1.08	+6.04		
MSCI EM	971.36	+1.00	+12.65		
US dollar index (DXY)	99.092	-0.89	-3.05		
EUR / USD	1.0868	+1.30	+3.34		
Crude oil WTI (US\$/bbl)	49.23	-0.79	-8.36		
Crude oil BRENT (US\$/bbl)	51.60	-0.69	-9.19		
CRB, commodities index	180.93	-0.52	-6.02		
Gold (US\$/ounce)	1,276.19	-0.62	+10.75		

620hn

+0hn

+0hn

Notes: * NBU's short-term bonds. Source: Bloomberg, ICU.



Domestic liquidity

Primary auction today

Today, the MoF will offer only two zero-coupon local currency bonds with 6-month and 10-month maturities. According to the schedule, the next auction will be held on 16 May, and a mid-term bond auction scheduled for 23 May and later in June. This could stimulate additional demand prior to the three week break.

The last time 6-month bonds were sold was in February, while 10-month bonds were sold two weeks ago at 14.85% prior the recent key monetary rate cut by the NBU. Following last week's weighted average interest rate for 3-year bonds decline of 30bp, rates for other maturities also could occurpossibly to 14.0% for 6-month and 14.50% for 10-month bonds.

Investment implications: We anticipate some bids of UAH200-300m for 10-month bonds And no demand for 6-month bonds.

Taras Kotovych, Kyiv, (044) 220-0120 ext.724

Liquidity steady

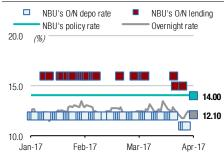
Last Friday, the impact of autonomous non-monetary operations was insufficient and mostly compensated by NBU operations. Outflows via non-monetary operations was UAH544m while the NBU injected UAH535m, causing liquidity to decline as it started this week at UAH106.87bn.

Banks significantly reallocated funds to 14-day CDs, purchasing UAH2.43bn as than it decreased ON CDs by UAH1.06bn, causing total CDs outstanding to increase UAH1.37bn to UAH57.37bn. Also, banks' decreased the amount of funds held at banks' correspondent accounts with the NBU by UAH1.38bn to UAH49.50bn.

Investment implication: Prior the outflows via month-end tax payments, the week started with high liquidity after an insufficient increase in revenues with no VAT refunds. This resulted in accumulating funds at the account as it UAH10bn from the NBU. The Treasury has enough funds for all payments and could support the recovery of liquidity.

Taras Kotovych, Kyiv, (044) 220-0120 ext.724

Interest rates in the banks' reserves market (three months through 24 April 2017)



Source: Bloomberg, ICU.

Key indicators (as of 24 April 2017)

	Last	Daily chg (%)		Monthly chg (%)	YTD chg (%)
BANKS' RESERVES MARKET (%)					
NBU rate ¹	14.00	+0bp	+0bp	+0bp	+0bp
Overnight	12.10	-30bp	-40bp	-30bp	+150bp
KYIV PRIME	E RATES (%)	1			
Overnight	N/A	N/A	N/A	N/A	N/A
1 week	N/A	N/A	N/A	N/A	N/A
1 month	N/A	N/A	N/A	N/A	N/A
2 months	N/A	N/A	N/A	N/A	N/A
3 months	N/A	N/A	N/A	N/A	N/A
DOMESTIC	LIQUIDITY (JAH MILLI	ON)		
Reserves ²	49,495	-1.51	+9.14	+5.44	-1.98
DepCerts ³	66,623	-10.95	-11.86	-9.89	-4.68
Total	116,118	-6.92	-3.48	-3.57	-3.48
BREAKDOW	N OF GOVT	BOND HO	LDERS (UA	H MILLIO	V)
NBU	377,915	+0.00	-0.52	-1.60	+6.11
Banks	284,047	-0.04	-0.35	-0.59	+64.82
Residents	22,076	+0.05	-4.57	-3.26	+40.80
Non-res ⁴	5,359	-0.09	-0.49	-1.14	-15.63
Total	689,396	-0.02	-0.59	-1.24	+25.23
IMPLIED Y	TELDS OF T	HE UAH N	NDF MAR	KET (%)	
3 months	N/A	N/A	N/A	N/A	N/A
6 months	N/A	N/A	N/A	N/A	N/A
9 months	N/A	N/A	N/A	N/A	N/A
1 year	N/A	N/A	N/A	N/A	N/A
UKRAINE SOVEREIGN EUROBO <u>nd Market</u>					
CDS 5yr	620	+0bp	+0bp	+5bp	+0bp

Notes: [1] NBU's key policy rate; [2] stock of banks' reserves held at NBU; [3] stock of NBU's short-term bonds; [4] non-residents.

Source: Bloomberg, ICU.



Foreign exchange markets

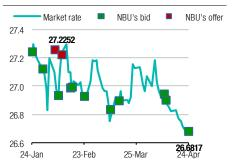
Key indicators (as of 24 квітня 2017)

Last Daily Weekly Monthly YTD chg (%) chg (%) chg (%) chg (%)

EXCHANGE RATES (PER US DOLLAR, EXCEPT EURO, POUND)					
UAH	26.6550	-0.19	-0.64	-1.73	-1.64
USD ¹	99.092	-0.89	-1.19	-0.54	-3.05
EUR	1.0868	+1.30	+2.11	+0.65	+3.34
JPY	109.7700	+0.62	+0.79	-1.41	-6.15
GBP ²	1.2796	-0.16	+1.84	+2.59	+3.70
CNY	6.8847	-0.02	+0.06	+0.01	-0.87
RUB	55.8164	-1.50	-0.17	-1.96	-9.30

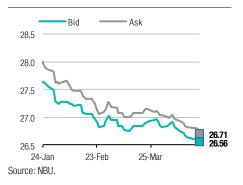
Notes: [1] DXY, US dollar index; [2] British pound. Source: Bloomberg, ICU.

Ukraine hryvnia UAH exchange rate per US dollar at the interbank market (three months through 24 April 2017)

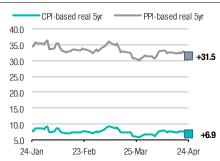


Notes: the chart provides labels for the average exchange rate at last two NBU auctions (one on buying FX from the market and one on selling it). Source: NBU, Bloomberg, ICU.

Ukraine hryvnia UAH exchange rate per US dollar at the cash market (three months through 24 April 2017)



UAH exchange rate misalignment¹ from fundamental level² (%) (three months through 24 April 2017)



Notes: [1] "+" overvalued, "-" undervalued; [2] based on the UAH's CPI- and PPI-based real TWIs. Source: ICU.



Appendix #1: Domestic liquidity

Chart 1. Banks reserves usages over last reporting date (UAHm)

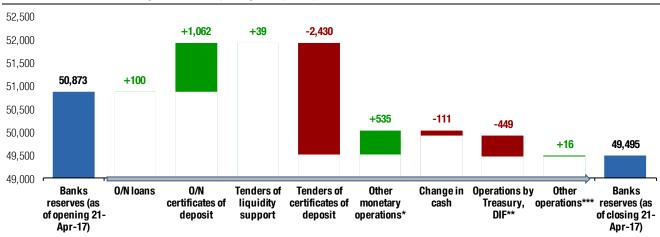


Chart 2. Banks reserves usages over last 90-day period (UAHm)

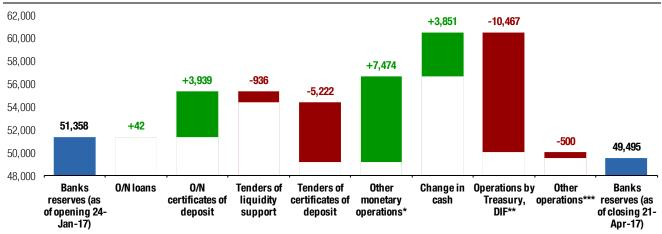



Chart 3. Stocks of NBU's monetary instruments and net position by banks versus NBU (UAHbn)



Source: NBU, ICU.

Notes: [1] data from the NBU's daily reporting https://bank.gov.ua/control/uk/publish/article?art_id=38643651&cat_id=40807142;

* operations repo, purchase and sale of government bonds, FX market interventions, stabilisation loans, FX swap agreements; ** DIF – deposit insurance fund; *** interest payments on NBU's loans and on NBU's certificates of deposit, other operations. Source: NBU, ICU.



This page is intentionally left blank



11th floor, LEONARDO Business Centre 19-21 Bogdan Khmelnytsky Street Kiev, 01030 Ukraine Phone/Fax +38 044 2200120

WEB www.icu.ua





CORPORATE FINANCE

Makar Paseniuk, CFA, Managing Director makar.paseniuk@icu.ua

Ivan Shvydanenko, Director ivan.shvydanenko@icu.ua

Roman Nikitov, ACCA Director roman.nikitov@icu.ua

Yuriy Kamarytskyi, Vice President yuriy.kamarytskyi@icu.ua

Ruslan Kilmukhametov, Director ruslan.kilmukhametov@icu.ua

Ruslan Patlavsky, Director ruslan.patlavsky@icu.ua

STRATEGY AND CORPORATE DEVELOPMENT

Vlad Sinani, Director vlad.sinani@icu.ua

SALES AND TRADING

Konstantin Stetsenko 🔰 Managing Director konstantin.stetsenko@icu.ua

Liliya Kubytovych 🔰 Asset Management Product Sales liliya.kubytovych@icu.ua

Sergiy Byelyayev Fixed-Income Trading sergiy.byelyayev@icu.ua

Yevgeniya Gryshchenko Fixed-Income Sales yevgeniya.gryshchenko@icu.ua Vitaliy Sivach 🔰

Fixed-Income & FX Trading vitaliy.sivach@icu.ua

RESEARCH DEPARTMENT

Alexander Valchyshen Head of Research alexander.valchyshen@icu.ua

Taras Kotovych Senior financial analyst (Sovereign debt) taras.kotovych@icu.ua

Alexander Martynenko 🔰 Head of corporate research alexander.martynenko@icu.ua

Mykhaylo Demkiv 🔰 Financial analyst (Banks) mykhaylo.demkiv@icu.ua Bogdan Vorotilin 🔰

Financial analyst (Food & Agribusiness) bogdan.vorotilin@icu.ua

Lee Daniels, Rolfe Haas **Editors**

Investment Capital Ukraine LLC is regulated by Securities and Stock Market State Commission of Ukraine (license numbers: dealer activity AE 263019, broker activity AE 263018, underwriting activity AE 263020 dated 11 April 2013).

DISCLAIMER

This research publication has been prepared by Investment Capital Ukraine LLC solely for information purposes for its clients. It does not constitute an investment advice or an offer or solicitation for the purchase of sale of any financial instrument. While reasonable care has been taken to ensure that the information contained herein is not untrue or misleading at the time of publication, Investment Capital Ukraine makes no representation that it is accurate or complete. The information contained herein is subject to change without notice. Copyright and database rights protection exists in this report and it may not be reproduced, distributed or published by any person for any purpose without the prior express consent of Investment Capital Ukraine LLC. All rights are reserved. Any investments referred to herein may

involve significant risk, are not necessarily available in all jurisdictions, may be illiquid and may not be suitable for all investors. The value of, or income from, any investments referred to herein may fluctuate and/or be affected by changes in exchange rates. Past performance is not indicative of future results. Investors should make their own investigations and investment decisions without relying on this report. Only investors with sufficient knowledge and experience in financial matters to evaluate the merits and risks should consider an investment in any issuer or market discussed herein and other persons should not take any action on the basis of this report.



Additional information is available upon request.