Government bonds.

FX market, and macro







Weekly Insight

NBU does not prevent hryvnia weakening

Key messages of the today's comments

Ukrainian bond market

Investors expect further decline in bond yields

After a long pause, investors' interest shifted to longer bonds last week. This may indicate that investors expect a further reduction in NBU interest rates, so bond yields in the primary market are strengthening.

Eurobonds in restructuring expectation mode

In anticipation of the launch of restructuring talks, the prices of Ukrainian Eurobonds moved broadly in line with the global trend and their prices decreased last week.

Foreign exchange market

NBU does not prevent hryvnia weakening

Last week, hryvnia continued to weaken even though NBU FX interventions were the largest since the beginning of January.

MONDAY, 22 APRIL 2024

Banks' reserves market (19 April 2024)

	Last	Weekly chg (%)	YoY chg (%)
NBU rate (%) ¹	14.50	+0bp	-1,050bp
ON rate (%)	14.50	+0bp	-550bp
Reserves (UAHm) ²	211,048	-4.6	+11.4
CDs (UAHm) ³	568,617	+6.3	+39.7

Notes: [1] NBU's key policy rate; [2] stock of banks' reserves held at NBU; [3] stock of NBU's certificates of deposit. Source: NBU, Bloomberg, ICU.

Breakdown of govt bond holders (UAHm) (19 April 2024)

	Last	Weekly chg (%)	YoY chg (%)
NBU	680,490	+0.0	-2.4
Banks	691,877	+0.8	+30.7
Residents	159,301	+0.9	+44.7
Individuals	60,924	+1.4	+62.6
Foreigners	42,509	+0.3	-23.0
Total	1,636,864	+0.5	+14.3

Source: NBU, ICU,

FX market indicators (19 April 2024)

	Last	Weekly chg (%)	YoY chg (%)
USD/UAH	39.8750	+1.2	+8.4
EUR/USD	1.0656	+0.1	-2.8
DXY	106.154	+0.1	+4.1

Source: Bloomberg, ICU.

Market gov't bond quotes (22 April 2024)

(LL April 2027)			
Maturity	Bid (%)	Ask(%)	
6 months	17.00	15.00	
12 months	17.50	16.50	
2 years	19.00	17.50	
3 years	19.75	18.50	
12 months (\$)	5.00	4.50	
2 years (\$)	N/A	N/A	

Source: ICU.



Ukrainian bond market

Investors expect further decline in bond yields

After a long pause, investors' interest shifted to longer bonds last week. This may indicate that investors expect a further reduction in NBU interest rates, so bond yields in the primary market are strengthening.

Last week, the MoF borrowed almost UAH6.9bn. Demand was mainly split between 12-month and three-year securities that jointly provided UAH6.4bn for the state budget. Three-year notes were oversubscribed for the first time in two months. Most of the bids last week had the same interest rates as the week before, extending a pause in interest-rate reductions for longer-term paper. See details in the <u>auction review</u>.

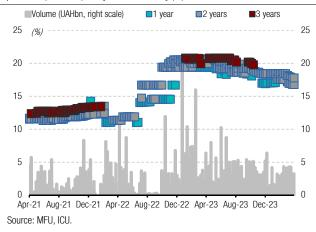
In the secondary bond market, the most traded papers were bonds due in 2025-2027. Total turnover more than doubled vs. the previous week to UAH14.4bn. Almost a third of trades were with "reserve" notes due in February 2027.

ICU view: Trading structure and dynamics indicate investors are partly rebalancing their portfolios in anticipation of the NBU Monetary policy committee meeting. Investors expect that the NBU will continue its monetary policy easing cycle due to low inflation. This week, the NBU will also release its updated macro forecast that will likely reveal more appetite for interest rate cuts in the foreseeable future. Accordingly, buyers preferred bonds with longer maturities. Large volumes of trades in the longest available "reserve" securities may also result from an increase in mandatory reserves as of last week, so some banks could purchase the notes to allocate mandatory reserves into the highest-yielding bond available.

Taras Kotovych, Kyiv, (044) 377-7040 ext.724

Chart 1. Local-currency bonds

Three-year history of domestic government bond placements at primary market: proceeds (in billions) and yields-to-maturity (%)



YTMs of domestic government bonds as calculated by NBU versus placements via primary market auctions

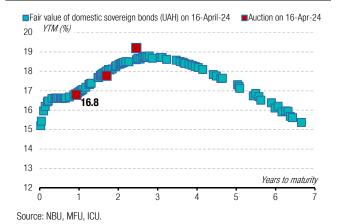
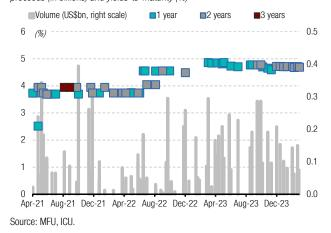


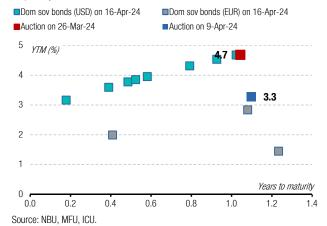


Chart 2. FX-denominated bonds

Three-year history of domestic government bond placements at primary market: proceeds (in billions) and yields-to-maturity (%)



YTMs of domestic government bonds as calculated by NBU versus placements via primary market auctions



Eurobonds in restructuring expectation mode

In anticipation of the launch of restructuring talks, the prices of Ukrainian Eurobonds moved broadly in line with the global trend and their prices decreased last week.

Eurobond prices fell by more than 7% last week and almost returned to the level where the rally started in March. Prices closed at 27.5–35.4 (in mid-March, the price range was 27.7–34.4), and the price range for instruments with different maturities narrowed to 12.5%. The price of VRIs slid by 2% to 54.3 cents per dollar of notional value. The EMBI bond index decreased last week by 0.8%.

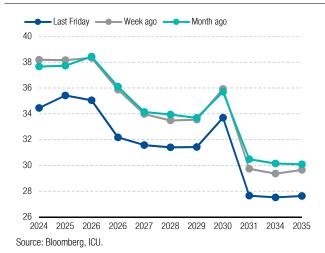
ICU view: Last week, the process of approving the US package of military and financial aid for Ukraine advanced to its final stage. After the House of Representatives' positive vote on Saturday, it is expected the decision will be finalized this week. Despite the general optimism due to unblocking aid to Ukraine, Eurobond prices hardly reacted to the positive news. After critical US aid issue for Ukraine is nearly resolved, investor focus fully shifted to the upcoming restructuring of Eurobonds. Investors continue to discuss assumptions behind restructuring terms. A possible scenario being discussed is one along the lines of the 2015 restructuring, when all outstanding Eurobonds were combined and converted into a new series of bonds. This scenario is apparently much less favourable for holders of short-term paper.

Taras Kotovych, Kyiv, (044) 377-7040 ext.724

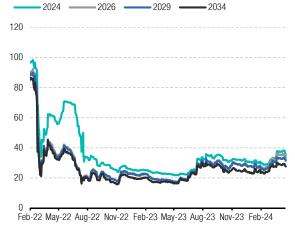


Chart 3. Ukrainian Eurobonds prices

Prices of USD-denominated Eurobonds as of last Friday, two weeks and a month ago



Historical data since February, 2022



Source: Bloomberg, ICU.

Foreign exchange market

NBU does not prevent hryvnia weakening

Last week, hryvnia continued to weaken even though NBU FX interventions were the largest since the beginning of January.

The NBU sold US\$695m from international reserves last week, the largest volume of interventions in more than three months (a larger amount, US\$790m, was last sold in the first week of the year). We estimate the largest volume, approximately US\$215m (nearly a third of the weekly volume), was sold last Friday.

In the interbank FX market (in four business days), the hard currency sale by banks' clients decreased by almost 8% to US\$864m, while purchases were up by 9% to US\$1.1bn. Therefore, legal entities' net purchase of hard currency was up three times from the previous week to US\$237m. At the same time, in the retail segment, net purchase of hard currency decreased by 17% to US\$120m (in four business days).

The official exchange rate weakened by another 1% last week to UAH39.79/US\$, taking the YTD official rate depreciation to 4.7%. The cash exchange rate in systemically important banks also weakened by 1% last week to UAH39.5-40.1/US\$.

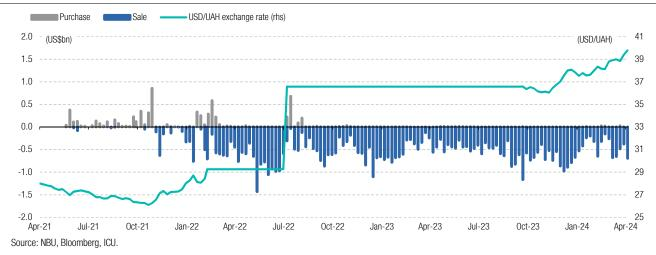
ICU view: A sharp increase in interventions did not prevent hryvnia weakening to a new record low. However, the current rate of depreciation remains broadly acceptable as it, so far, has not led to any visible excessive demand spikes from either business nor households.

Taras Kotovych, Kyiv, (044) 377-7040 ext.724



Chart 4. FX market indicators, 3-year history

Ukraine hryvnia UAH exchange rate per US dollar at the interbank market and NBU interventions (weekly data)





This page is intentionally left blank



11th floor, LEONARDO Business Centre 19-21 Bogdan Khmelnytsky Street Kyiv, 01030 Ukraine Phone/Fax +38 044 3777040

WEB www.icu.ua







RESEARCH

Vitaliy Vavryshchuk

Head of macro research vitaliy.vavryshchuk@icu.ua

Taras Kotovych 💆

Senior financial analyst (Sovereign debt) taras.kotovych@icu.ua

Dmitriy Dyachenko

Financial analyst dmitriy.dyachenko@icu.ua

Alexander Martynenko 🔰

Head of corporate research alexander.martynenko@icu.ua

Mykhaylo Demkiv 💆

Financial analyst (Banks) mykhaylo.demkiv@icu.ua

Investment Capital Ukraine LLC is regulated by Securities and Stock Market State Commission of Ukraine (license numbers: dealer activity AE 263019, broker activity AE 263018, underwriting activity AE 263020 dated 11 April 2013).

DISCLAIMER

This research publication has been prepared by Investment Capital Ukraine LLC solely for information purposes for its clients. It does not constitute an investment advice or an offer or solicitation for the purchase of sale of any financial instrument. While reasonable care has been taken to ensure that the information contained herein is not untrue or misleading at the time of publication, Investment Capital Ukraine makes no representation that it is accurate or complete. The information contained herein is subject to change without notice. Copyright and database

rights protection exists in this report and it may not be reproduced, distributed or published by any person for any purpose without the prior express consent of Investment Capital Ukraine LLC. All rights are reserved. Any investments referred to herein may involve significant risk, are not necessarily available in all jurisdictions, may be illiquid and may not be suitable for all investors. The value of, or income from, any investments referred to herein may fluctuate and/or be affected by changes in exchange rates. Past performance is not indicative of future results. Investors should make their own investigations and investment decisions without relying on this report. Only investors with sufficient knowledge and experience in financial matters to evaluate the merits and risks should consider an investment in any issuer or market discussed herein and other persons should not take any action on the basis of this report.



Additional information is available upon request.